

\*\*Sample Rendering\*\* Subject to change based on City feedback

# LANCASTER, CA



### Los Angeles County

Lancaster, CA is located in Northeast Los Angeles County, approximately 1 hour from Downtown LA.

#### **Business Friendly**

Named the most business friendly city in LA County in 2007, 2013, & 2019

#### Growth Market

While the rest of LA County has seen decline in population, Lancaster's has steadily increased.

### **POPULATION STATISTICS**

• Current Population: 173,516

• Expected Growth: 273,000 by 2040

Average Growth: 2.56%

• 30th Largest City in California



## **POPULATION STATISTICS**

#### **5 MILE RADIUS**

- 200,000 Population
- Average Age: 32.8
- Nearly 28% currently commute more than 40 minutes

#### **100 MILE DRIVE**

- 17.5M Population with 100 Mile Drive
- \$119K Average Household Income
- Nearly \$400B Spent Annually by Consumer

### **300 MILE RADIUS**

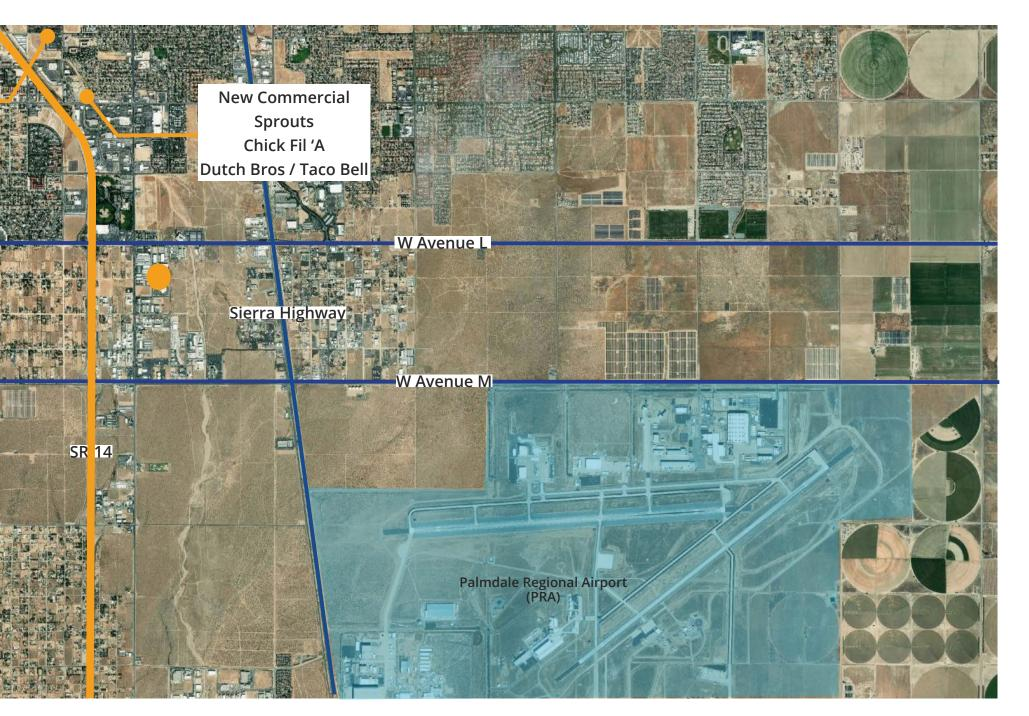
- Access to 10% of the US Population
- Range from Bay Area to Las Vegas to Arizona
- \$781B in total Consumer Spend

#### SURROUNDING AREA

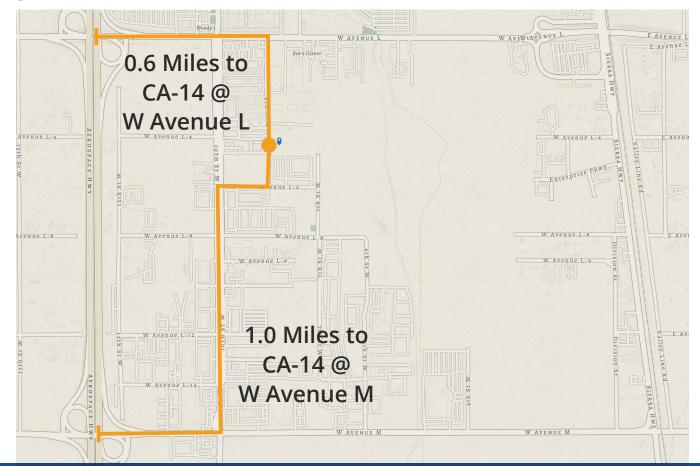
- Several New Commercial/Industrial Developments
- Close Proximity to Antelope Valley Medical Center
- 2.5 Miles to Palmdale Regional Airport (PRA)
- PRA is home to Northrup's \$100M B-21 Raider Contract
- PRA is considering commercial air travel
- Adjacent to Lancaster DMV





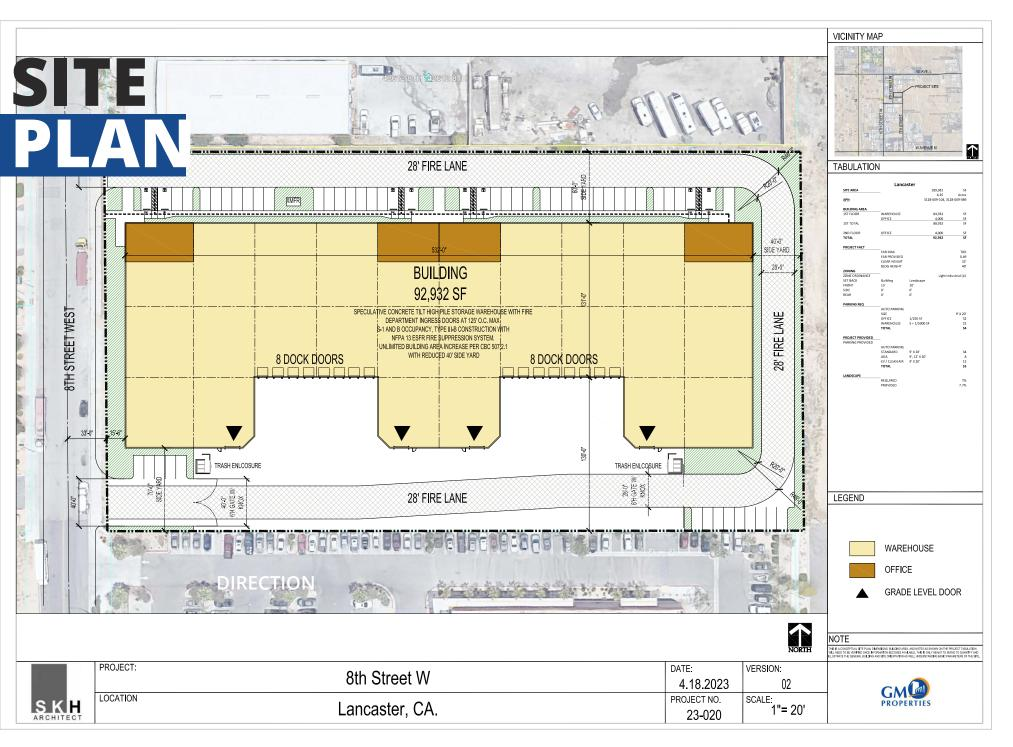


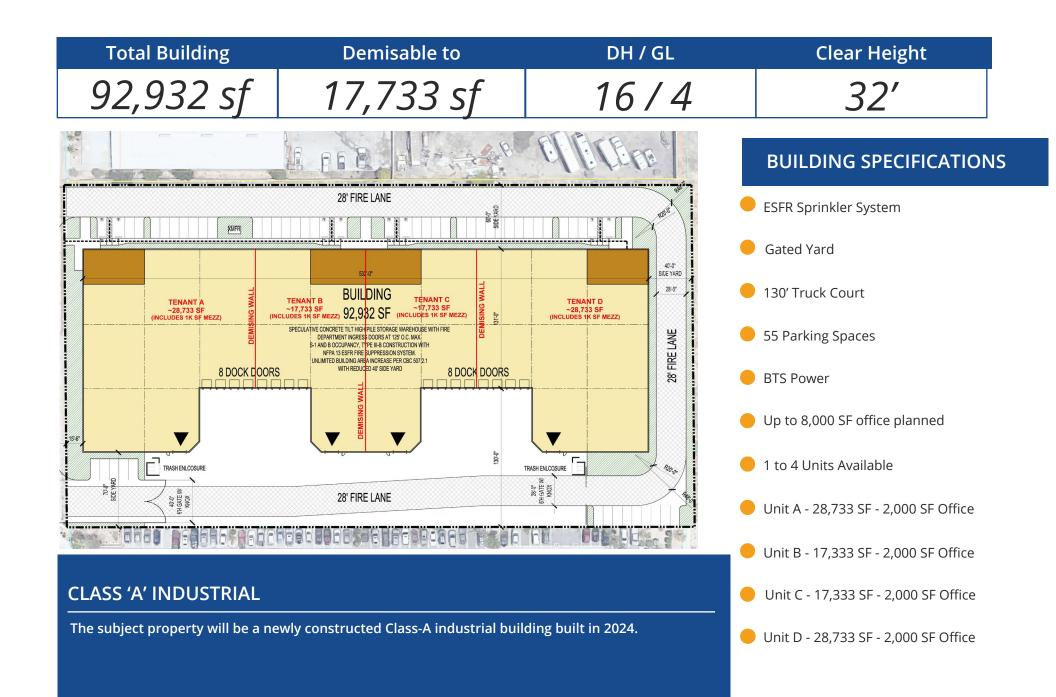
## Freeway Access to SR-14



8th Street offers immediate freeway access to SR-14 at both W Avenue L and W Avenue M.

SR-14 provides North-South Freeway traffic with access to Santa Clarita (30 MInutes south) Los Angeles (1 Hour, 15 minutes south) Bakersfield (1 Hour, 30 minutes north)





# 92k square foot build to suit Industrial Lancaster, CA

#### DISCLAIMER

No warranty, expressed or implied, is made as to the accuracy of the information contained herein. This information is subject to errors, omissions, modification, lease or other conditions, withdrawal without notice, and is subject to any special listing conditions imposed by our principals. Cooperating brokers, Prospective Tenants and other parties who receive this document should not rely on it, but should use it has a starting point of analysis, and should independently confirm the accuracy of the information contained herein through a due diligence of the books, records, files and documents that constitute reliable sources of the information described herein.



Tyler Portman (562) 762-3152 tyler@gmpropertiesinc.com Lic. 01919110 Matt Wagner, CCIM (562) 762-3140 matt@gmpropertiesinc.com Lic. 01418533

> GM Properties Lic. 01238514